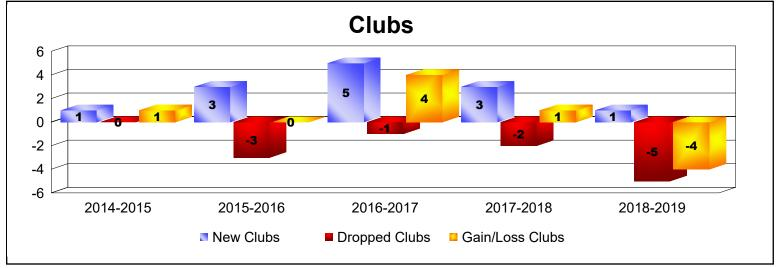
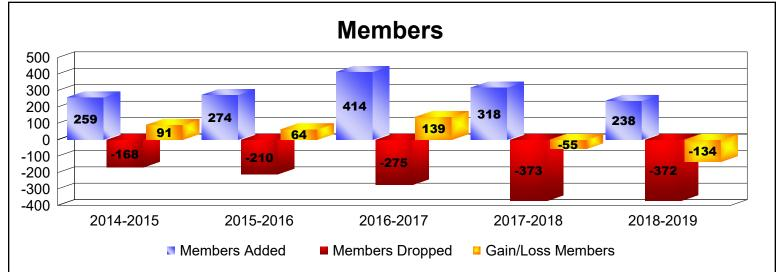
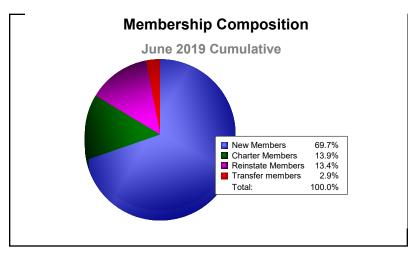
District 1 A

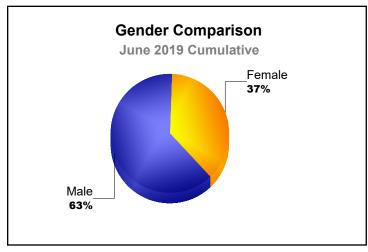
As of June 2019 Cumulative

Year	New Clubs	Dropped Clubs	Gain/ Loss Clubs	New Members	Charter Members	Reinstate Members	Transfer Members	Total Member Added	Total Members Dropped	Gain/ Loss Members
2014-2015	1	0	1	217	30	7	5	259	-168	91
2015-2016	3	-3	0	146	109	12	7	274	-210	64
2016-2017	5	-1	4	252	141	15	6	414	-275	139
2017-2018	3	-2	1	210	80	12	16	318	-373	-55
2018-2019	1	-5	-4	166	33	32	7	238	-372	-134
Average	3	-2	0	198	79	16	8	301	-280	21









MBR0065 Page 1 of 1 10/23/2019 1:29:16PM